# 2023-2028 water price submission







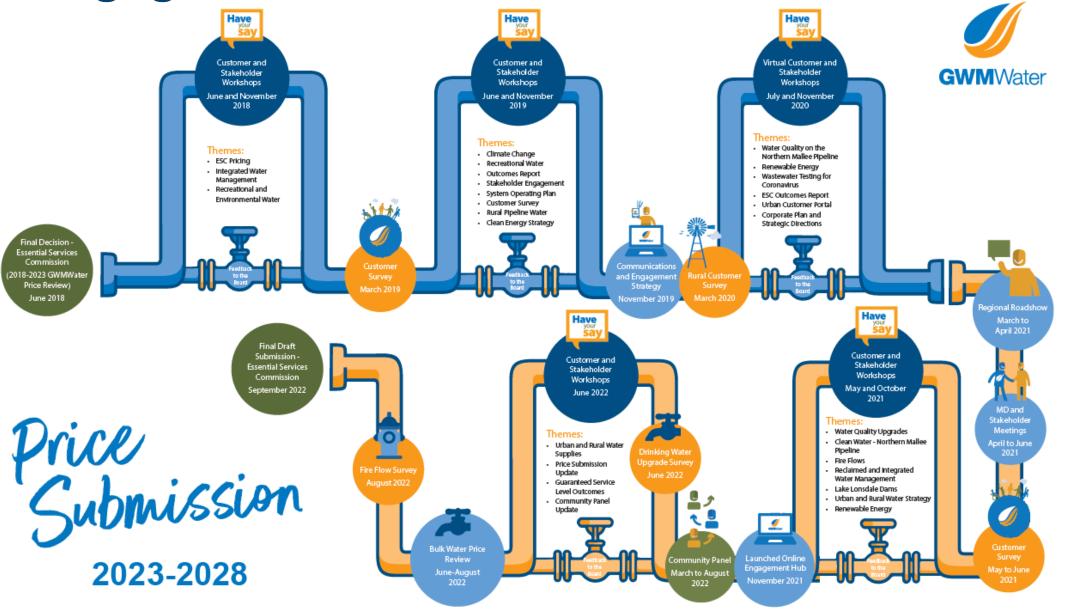
# Background

- 2022/23 Corporate Plan formed our baseline.
- Community Panel established to deliberate on themes and topics:
  - Wanted us to do what we do well
    - Pressure / Flow Rates
    - Guaranteed Service Levels
  - The Panel pushed us on delivering value and affordability.





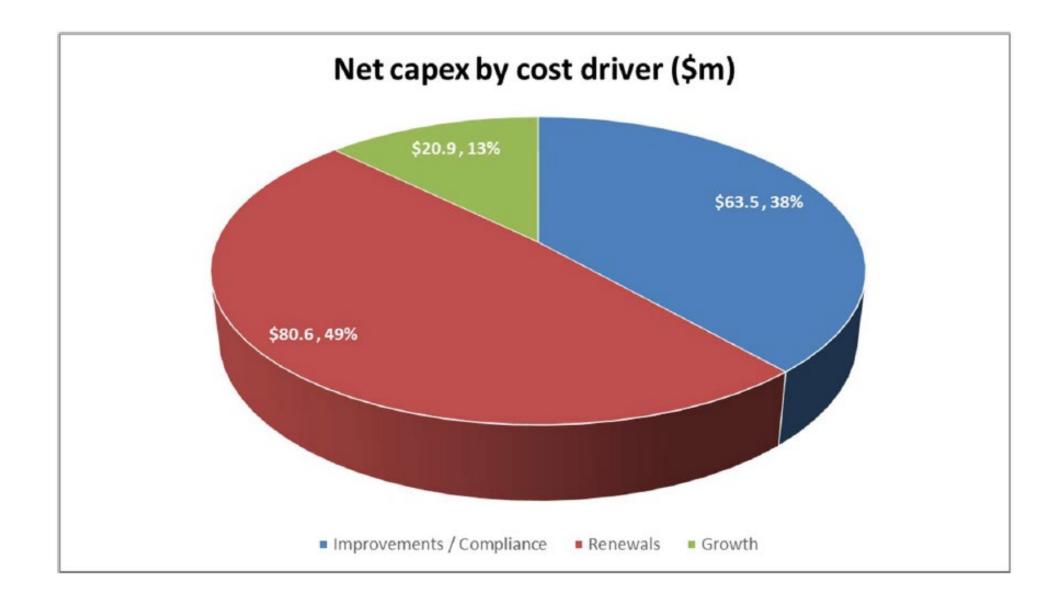
#### **Engagement model**



# **Capital projects proposed**

- Completion of drinking water upgrades at Kaniva and Moyston, and upgrades for Berriwillock and Culgoa
- East Grampians Rural Pipeline Project completion
- Improve fire services for industrial customers
- Improve water quality for Piangil and Nyah customers on Northern Mallee Pipeline
- Strong focus on renewals and compliance related upgrade

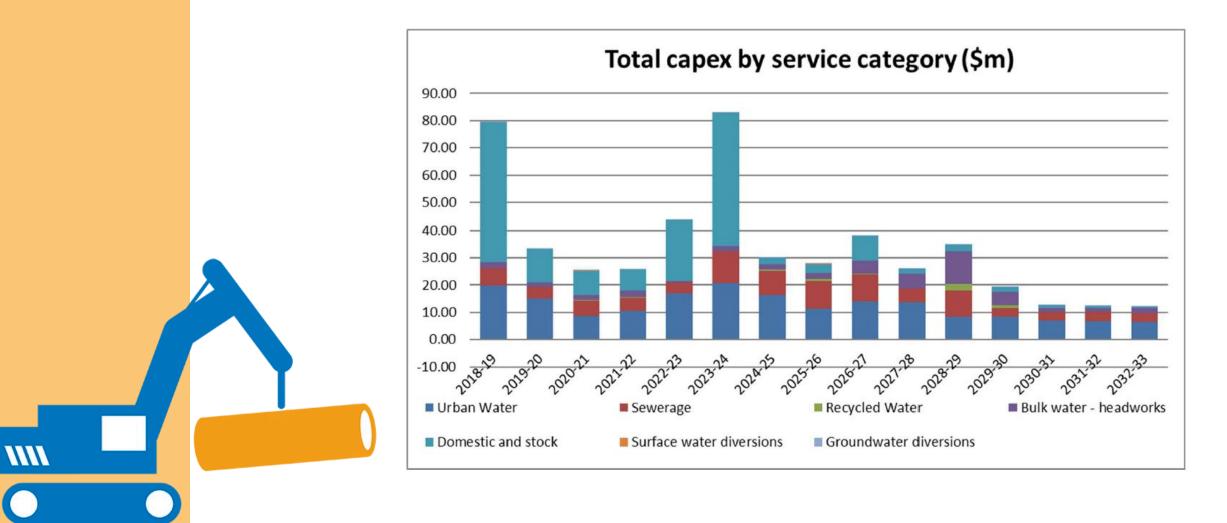






**Capex by Cost Driver** 

#### **Capital Expenditure**







# Deliverability

- Relatively conservative program that targets areas of highest customers service / quality dissatisfaction
- Similar investment to the two previous pricing periods.
- Technical solutions that have been delivered before (e.g. cross country pipelines, pumping stations, tanks, DAF, HBT works, water and sewer renewals)
- Program schedule developed and resourced considering internal and contractor resources.



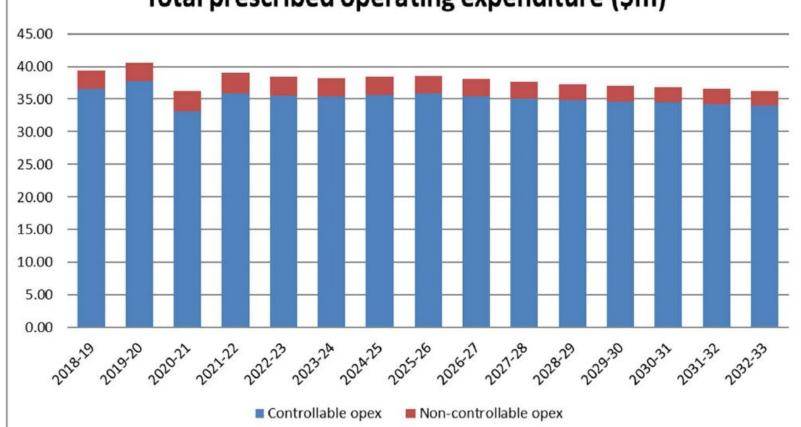


### **Other initiatives**

- Double the urban minimum flow rate to 20L/min
- Consult small urban towns to explore servicing options which may provide better value
- Implement changes to bulk water tariffs
- Maintain recreation water pricing policy, with further consultation with non-residential customers



# **Operating Expenditure**

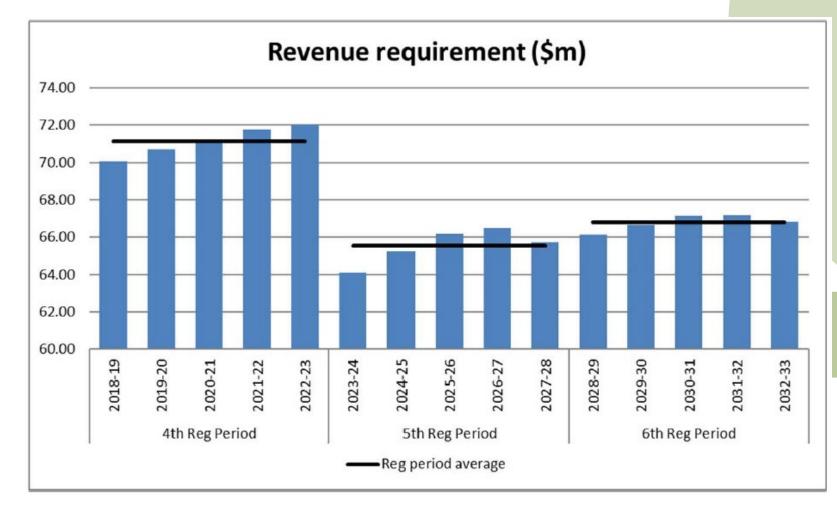


Total prescribed operating expenditure (\$m)

1.4% p.a. (average) Cost Efficiency Target



#### **Revenue Requirement**







#### **Guaranteed Service Levels**

Service level obligation	Rebate \$
Notification to customer advising drinking water not suitable for drinking	100
More than 5 unplanned water interruptions in a year (*New)	80
More than 3 sewer blockages in a year (*New)	80
Unplanned water interruptions not restored within five hours of notification	50
Planned interruption longer than notification	50
Sewer interruption not restored within five hours of notification	50
Sewer spill within a house caused by failure of system not contained within one hour	1,000
Restricting the water supply of, or taking legal action against, a residential customer prior to taking reasonable endeavours to contact the customer and provide information about help that is available if the customer is experiencing difficulties paying.	300





#### **Outcomes**

Summary table								
Outcome	18-19	19-20	20-21	21-22	22-23			
1. Safe and Clean Water	Outcome superseded by 1.a., 1.b. and 1.c. in 2021-22.	$\ddot{\mathbf{c}}$	$\overline{}$	<u></u>				
1.a. Safe and Clean Water	1.a., 1.b. and 1.c. are new				$\ddot{}$			
1.b. Clean, Non-Drinking Water - Urban	outcomes added in 2021-22, previously combined under outcome '1. Safe and Clean Water'.				···			
1.c. Clean, Non-Drinking Water - Rural Pipeline	vvalet .				···			
2. Reliable and Affordable Services								
3. Healthy and Liveable Region			<b>···</b>	$\ddot{}$	$\overline{}$			
Overall		<u></u>	$\overline{}$	<b>…</b>	<b></b>			



#### **Real Price Paths for customers**

	Real % increase/(decrease)					
	Year 1	Year 2	Year 3	Year 4	Year 5	
Urban water – potable	(7.9%)	0	0.9%	0	1.0%	
Urban water – non potable	(7.9%)	0	0	0	0	
Sewerage	(7.9%)	0	0	0	0	
Rural pipeline	(7.9%)	0	0	0	0.7%	
Commercial off-season usage	(10%)	(5%)	0	0	0	
Groundwater	(7.9%)	0	0	0	0	
Unregulated licences – surface water	(7.9%)	0	0	0	0	
Environment	(7.9%)	0	0	0	0	
Bulk water	(10%)	(10%)	0	0	0	
Recreation lake water	(7.9%)	0	0	0	0	
Minor trade waste	(7.9%)	0	0	0	0	





#### In dollars...

	Current	2023-24	2024-25	2025-26	2026-27	2027-28
Residential	\$1,403	\$1,292	\$1,292	\$1,299	\$1,299	\$1,307
Tenant	\$422	\$388	\$388	\$388	\$388	\$391
Non-Residential (20 mm)	\$1,611	\$1,494	\$1,494	\$1,535	\$1,535	\$1,542
Vacant Land	\$448	\$413	\$413	\$413	\$413	\$413





#### **PREMO** Rating



- PREMO scoring undertaken by the Executive Team.
- Have graded an overall soring of **Advanced**.
- Provides a Return on Equity of 4.5%.



# Questions







info@gwmwater.org.au

