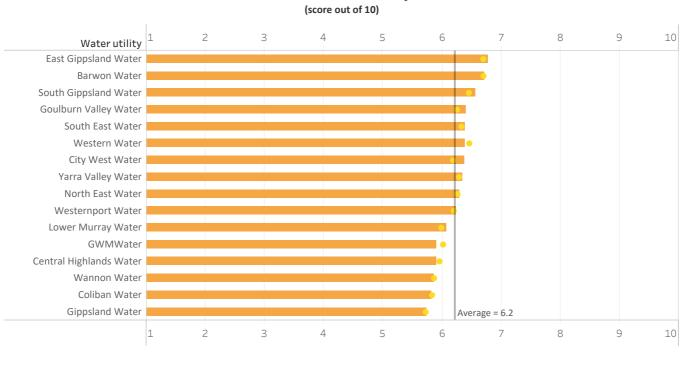
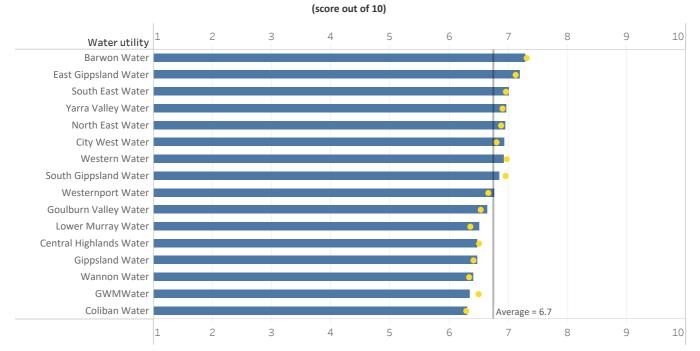
## Customers rate their water business August 2020 to April 2021

Value for money



The yellow dots show June 2020 to February 2021 results. The bars show August 2020 to April 2021 results.

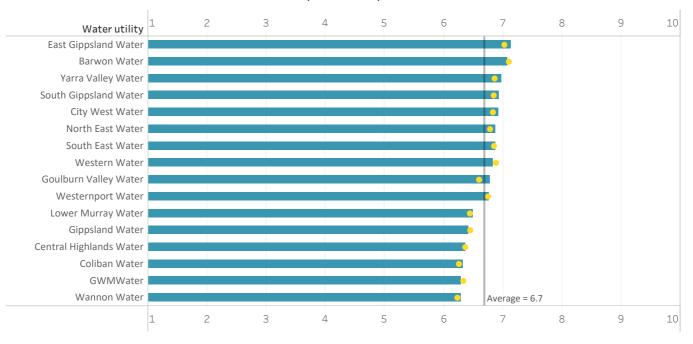
## **Reputation in the community**



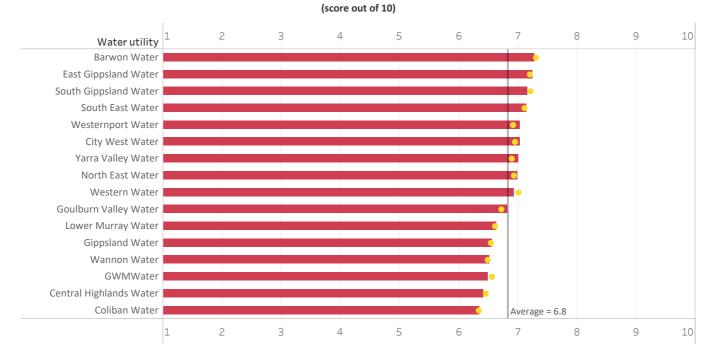
## Customers rate their water business August 2020 to April 2021

Level of trust

(score out of 10)



The yellow dots show June 2020 to February 2021 results. The bars show August 2020 to April 2021 results.



## **Overall satisfaction**