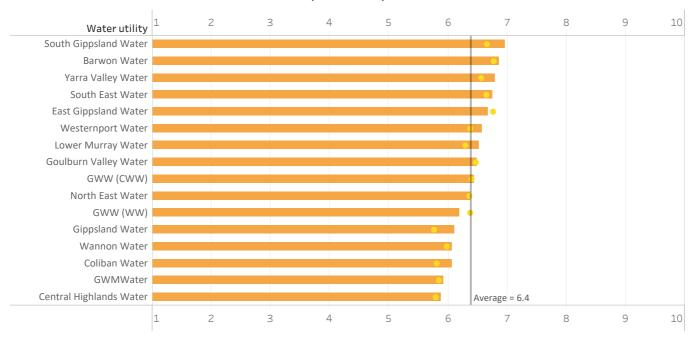
Customers rate their water business

April 2021 to January 2022

Value for money

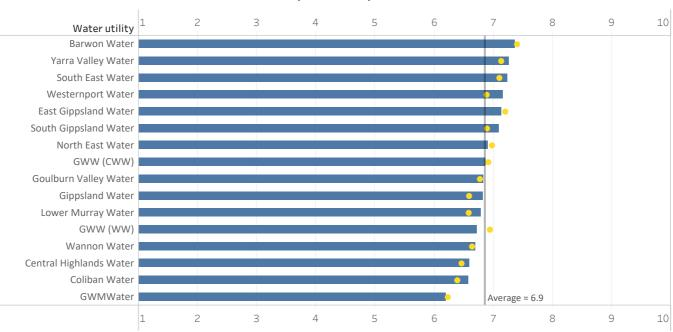
(score out of 10)



The yellow dots show February 2021 to October 2021 results. The bars show April 2021 to January 2022 results.

Reputation in the community

(score out of 10)

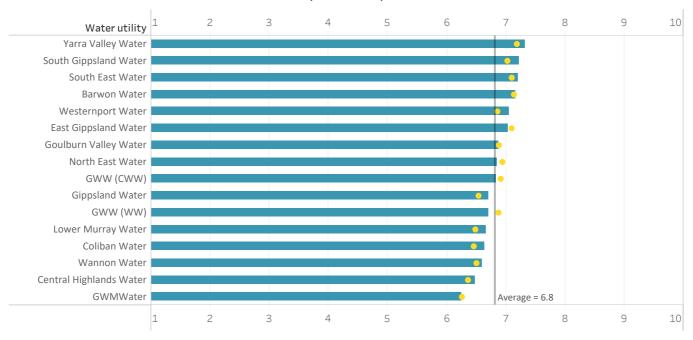


Customers rate their water business

April 2021 to January 2022

Level of trust

(score out of 10)



The yellow dots show February 2021 to October 2021 results. The bars show April 2021 to January 2022 results.

Overall satisfaction

(score out of 10)

